

### **SUBMITTAL Bar Linear Register** w/ Mud-In Flange





- Mud-in, recessed flange frame to be taped & plastered over.
- Fully extruded, high quality aluminum construction for a stylish appearance.
- Opposed blade damper with slide operator.
- Fixed blades parallel to the long dimension.
- Sections over 84" are joined for continuous lengths with aligning pins provided.
- Available on 1/2" increments as standard. Custom sizes available down to 1/16" increments.
- Available with durable powder coat finish.

LIST SIZE + 1-11/16"-	-
UST SIZE + 1-11/16"	UST SIZE - 1/2"
VARIES (12" MAX)  LIST SIZE - 1/8"  LIST SIZE - 1/8"	1/8" CONCEALED MUD-IN FLANGE  DRYWALL  TAPER DRYWALL AS REQUIRED
□ 00 - 0° Deflection □ 30 - 30° Deflection   □ 01 - 0° Pencil Proof □ 82 - 0° Air Flow   □ 15 - 15° Deflection □ 84 - 0° Heel Proof   2. Select a Mounting Option □ ∆ - Screw Holes □ D - Sidewall Screw Holes	Invisible lip design allows for a true frameless appearance, and easier installation.  3 DAY SHIP ANY SIZE. ANY MODEL. GUARANTEED
<ul> <li>C - Concealed Brackets ☐ IB - No Mounting</li> <li>Specify the Length x Height Dimensions</li> <li>☐ Inches ☐ MM x</li> </ul>	Additional Options See specific submittal pages for options listed below.  R - Removable Core
4. Select a Finish  W - White S - Silver B - Brown M - Mill  5. Select a Lead Time 3 Day Ship Next Friday Standard Delivery	Project / Location: Architect: Engineer: Contractor:

Phone: (519) 737-1199 Fax: (519) 737-1831 Email: mail@dayus.com Web: www.dayus.com 5290 Pulleyblank St., RR#1 Windsor, Ontario N9G 0B8



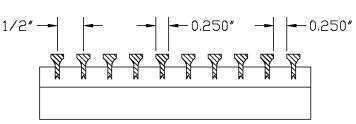


#### **BLADE OPTIONS**

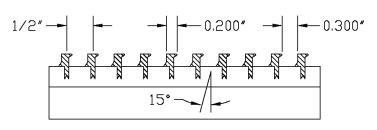
-00 0° 13/64" blades on 1/2" centers



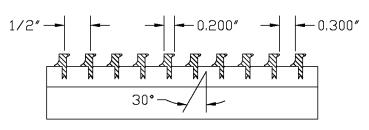
-01 0° 1/4" blades on 1/2" centers



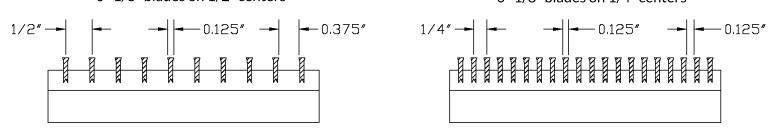
-15 15° 13/64" blades on 1/2" centers



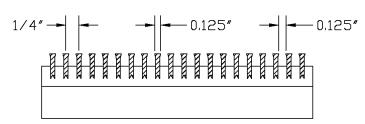
-30 30° 13/64" blades on 1/2" centers



-82 0° 1/8" blades on 1/2" centers



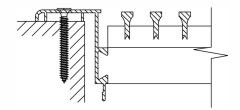
-84 0° 1/8" blades on 1/4" centers



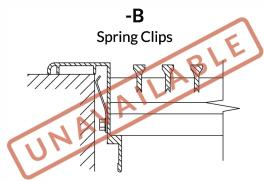


#### **MOUNTING**

### **-A** Screw Holes

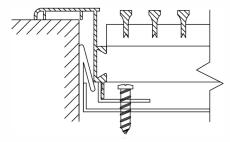


Color matched screws with countersunk screw holes.



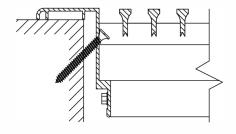
Hidden clips behind the flange to keep the grille secure in the opening. Only suitable for floor & sill applications.

## -C Concealed Brackets



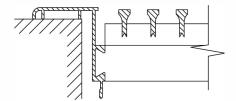
Product is fastened to duct-mounted brackets, which are concealed behind the blades.

#### **-D** Sidewall Screw Holes



Screw holes are drilled at a 45° angle on inner flange.
Only available with Removable Core.

# **-TB**No Mounting



Designed for lay-in ceiling and custom applications. For lay-in, order 2" under to account for flange.

e.g. 22" x 10" will have O.D. 23-11/16" x 11-11/16" and fit a standard 24" x 12" T-bar opening.

