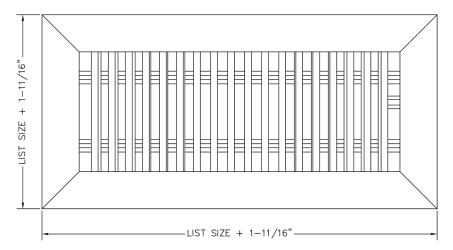
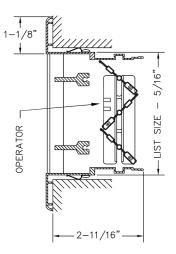


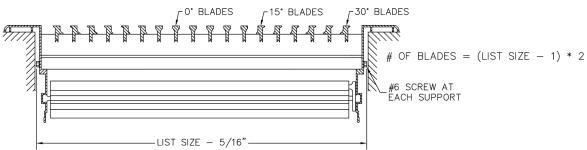
DAFD | Floor Bar Linear Register



- Fully extruded, high quality aluminum construction for a stylish appearance.
- Blade deflection transitions from 0°, 15° and 30° for wider air distribution.
- Reinforced core designed for floor applications.
- Opposed blade damper with slide operator.
- Fixed blades parallel to the long dimension.
- Available on 1/2" increments as standard. Custom sizes available down to 1/16" increments.
- Available with durable powder coat finish.







| 1. Specify a Length | Select a Height | 3. Select a Finish |
|---------------------|-----------------------------------|--------------------|
| | 8 " | <u> </u> |
| | 10 " | S - Silver |
| | □ 12" | B - Brown |
| ☐ Inches ☐ MM | 14 " | <u>M</u> - Mill |
| | 16 " | FB - Flat Blac |
| | 18 " | Special: |
| | | |

Updated - More sizes now available!



| 4. Select | a Lead Time |
|-----------|-------------|
| | 3 Day Ship |
| | Next Friday |
| | Standard |
| | Delivery |

| Alternative Mounting Options B - Spring Clips are standard. Select only if a alternative mounting option is preferred: | ın |
|---|----|
| A - Screw Holes TB - No Mounting | |

| Project / Location: | |
|---------------------|--|
| Architect: | |
| Engineer: | |
| Contractor: | |

Phone: (519) 737-1199 Fax: (519) 737-1831 Email: mail@dayus.com Web: www.dayus.com S290 Pulleyblank St., RR#1 Windsor, Ontario N9G 0B8





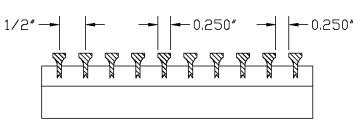
DAFD | Floor Bar Linear Register

BLADE OPTIONS

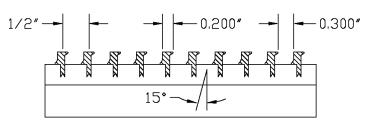
-00 0° 13/64" blades on 1/2" centers

1/2" - | - 0.200" - | - 0.300" 1/2" - | - 0.250" - | - 0.250"

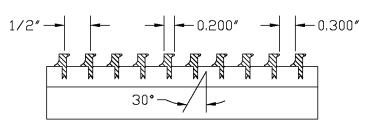
0° 1/4" blades on 1/2" centers



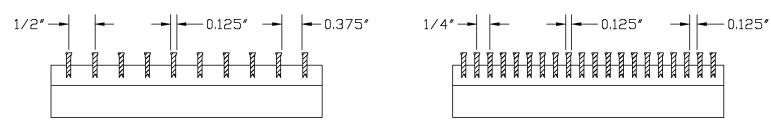
-15 15° 13/64" blades on 1/2" centers



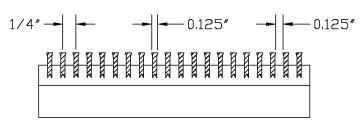
-30 30° 13/64" blades on 1/2" centers



-82 0° 1/8" blades on 1/2" centers



0° 1/8" blades on 1/4" centers



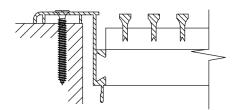




DAFD | Floor Bar Linear Register

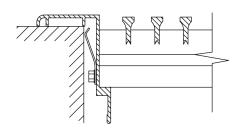
MOUNTING

-A Screw Holes



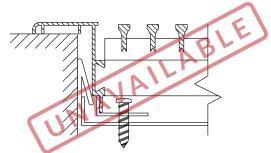
Color matched screws with countersunk screw holes.

-BSpring Clips



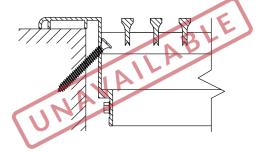
Hidden clips behind the flange to keep the grille secure in the opening. Only suitable for floor & sill applications.

Concealed Brackets



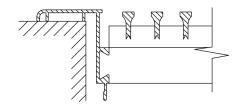
Product is fastened to duct-mounted brackets, which are concealed behind the blades.

-D Sidewall Screw Holes



Screw holes are drilled at a 45° angle on inner flange.
Only available with Removable Core.

-TBNo Mounting



Designed for lay-in ceiling and custom applications. For lay-in, order 2" under to account for flange.

e.g. 22" x 10" will have O.D. 23-11/16" x 11-11/16" and fit a standard 24" x 12" T-bar opening.

Phone: (519) 737-1199 Fax: (519) 737-1831 Email: mail@dayus.com Web: www.dayus.com S290 Pulleyblank St., RR#1 Windsor, Ontario N9G 0B8

