

ACCESSORIES

Accessories | 259

Bathroom Ventilation

Ceiling Grilles and Bulbs for Premium Bath Fans

PBV

Ceiling Grille and Housing

Includes damper and four hanger bars. Fits between 2x6 (PBV 4) or 2x8 (PBV 6) construction.



Specification Data

Model	Duct Size, inch	Power, W	Shipping weight, lbs	Shipping class	Item #	MSRP, USD
PBV 4	4	-	4	1	412260	56
PBV 6	6	-	4	1	412261	72

PBL

Ceiling Grille and Housing with a dimmable LED light

Includes damper, four hanger bars, and a dimmable 7W or 10W LED bulb. Fits between 2x6 construction



Specification Data

Model	Duct Size, inch	Power, W	Shipping weight, lbs	Shipping class	Item #	MSRP, USD
PBL7 4	4	7	4	1	44951	155
PBL10 4	4	10	4	1	44952	185

PBH

Ceiling Grille and Housing with a Dimmable Halogen Light

Includes damper, four hanger bars and 50-watt halogen bulb. Fits between 2x6 construction



Specification Data

Model	Duct Size, inch	Power, W		Shipping class	Item #	MSRP, USD
PBH 4	4	50	4	1	412262	122

REPLACEMENT BULBS FOR LEGACY FANTECH PREMIUM **BATH FANS**

Here is a list of bulbs that fit your Fantech premium bathroom fan.

PBB7 (item #44916) for PB 110L, PB 270L-2, PB 270LV-2 PBB14 (item #44955) for PB 110F-ES, PB 270FV-2, PB 270F-2 PBB15 (item # 47566) for PB 110F-ES, PB 270F-2ES, PB 270 FV-2ES PBB50 (item #45156) for PB 110H, PB 270H-2, PB 270HV-2

Find compatible bath fan switch and control accessories in the Switches and Controls for Ventilation section of accessories.

PBB

Replacement Bulbs for PBL and PBH grilles

PBB L7-ES and PBB L10-ES are dimmable LED bulbs, 3000K, E26 base, wet location, ENERGY STAR®, Use with PB(W)xxxL7 / L10 bathroom fans and PBL7 / 10 ceiling grilles. All replacement packs include 6 bulbs.



PBB50 is a dimmable halogen bulb, GU10 base, wet location. Use with PB(W) 110H, PB 270H-2, PB 270HV-2 bathroom fans and PBH ceiling grilles.

Specification Data

Model	Power, W	Lumens	Shipping weight	Item #	MSRP, USD
PBB7-ES Repl. Pack	7	470	2	56063	216
PBB10-ES Repl. Pack	10	800	5	56064	367
PBB50 Repl. Pack	50	430	1	56065	65

FQ FD

Radiation Damper

Fire/Radiation Damper is UL 555C classified for use in 3-hour fire rated floor/ceiling or roof/ceiling assemblies for T-bar, hanger rod/wire ceiling installation. For use with Fantech FQ Series non-lighted exhaust fans. Shipping weight: 2 lbs.



Model	Fire rate, hr	Shipping weight,lbs	Shipping class	Item #	MSRP, USD	
FQ FD	3	2	1	46975	78	

PBB

Replacement Bulbs for Legacy PBF Bath Fans

Specification Data

Model	Power, W	Base	Grille models	Item #	MSRP, USD
PBB 14	14	GX24	PBF 4	45155	15
PBB 15-ES	15	GU24	PBF 4-ES	47566	15
PBB 7	7	GU10	PBL 4	44916	41

Switches and Controls for Ventilation

Speed Control for AC-motor Fans

WC 15

Multipurpose Speed Control

Rotary type variable speed controller with on/ off switch. Brushed aluminum switch plate and screws included. Fits a standard single gang box.



Specification Data

Model	Voltage, V	Current, A	Shipping weight, lbs	Shipping class	Item #	MSRP, USD
WC 15	120	5	1	1	411102	24

5ACC..SC

Speed Control for Commercial Fans

Variable speed controller permits adjustment of air movement from 100% to approximately 50%. Can be used to operate more than one fan, if the combined total current do not exceed the control rating.



Specification Data

Model	Current, A	Shipping weight, lbs	Shipping class	Item#	MSRP, USD
5ACC03SC	3	0.3	1	47185	24
5ACC06SC	6	0.3	1	47189	38

RPE

Multipurpose Speed Control

Heavy duty rotary type variable speed controller with on/off switch. Brushed aluminum switch plate and screws included.



Specification Data

Model	Voltage, V	Current, A	Shipping weight, lbs	Shipping class	Item #	MSRP, USD
RPE 10	120	10	1	1	411101	63
RPE 15	120	15	1	1	411384	86
RPE 210	230	10	1	1	411385	69

SCD

Multipurpose Speed Control

Slide type variable speed controller with on/ off switch. White Decora-style switch plate and screws included. Fits standard single gang box.



Specification Data

Model	Voltage, V	Current, A	Shipping weight, lbs	Shipping class	Item #	MSRP, USD
SCD 5	120	5	1	1	411381	80
SCD 7	120	7.5	1	1	411382	145

Speed control selection guide

Solid State Speed Control1 for AC-motor Fans							
Model	Type	Voltage,	Current.	Use With Fan Models			
	<i>n</i> -	V	A				
WC 15	Rotary w/ On-Off	120	5				
RPE 10	Rotary w/ On-Off	120	10	AC-motor fans with 100% speed-con-			
RPE 15	Rotary w/ On-Off	120	15	trollable motors. Fan models include PB & PBW bath fans, prioAir (AC models),			
RPE 210	Rotary w/ On-Off	230	10	RVF, FG, FR, CVS, FKD, RE(C), FADE, FRD,			
SCD 5	Decora Slide w/ On-Off	120	5	and FSD			
SCD 7	Decora Slide w/ On-Off	120	7.5				
5ACC03SC	Lim. Range Rotary w/ On-OFF	120	3	Commercial AC-motor fan models 5DDD,			
5ACC06SC	Lim. Range Rotary w/ On-OFF	120	6	5DDU, 5ADE, 2SHE3 and 2VLD			

Select speed control model for correct voltage and sufficient current capacity.





² Some commercial fan model sizes require speed control with greater current capacity (amperage) than is available with these accessory speed control models. Speed control for such fan model sizes must be furnished by others

³Not all 2SHE models are compatible with speed control; check specific fan model for suitability.

Switches and Controls for Ventilation

Controls for EC-motor Fans

MTP 10

Potentiometer for Manual Speed Control

May be surface or recessed wall mounted for manual speed control of all EC-motor fan models. Input is 10Vdc / Output is 0-10Vdc.



Specification Data

Model	Voltage, V dc	IP Class	Shipping weight, lbs	Shipping class	Item #	MSRP, USD
MTP 10	0 - 10	IP 54	1	1	32731	64

DPC 200

Constant Pressure Control

This low pressure sensor with analog input and PI controlling mode is used with EC fans for constant pressure applications. The sensor reads the static pressure and regulates the fan's RPMs to maintain a preset desired static pressure.



- Measuring range 0 2.0" w.c. Ps
- Analog output 0 10Vdc

Specification Data

	Measuring range, w.c.	Output, Vdc	Shipping weight, lbs	Shipping class	Item #	MSRP, USD
DPC 200	0 - 2.0" P _s	0 - 10	1	1	484048	638

Switches and Timers

FD 60EM

Bathroom Timer

Electronic push button timer. Select from 10, 20, 30 and 60 minute timed operation of fan. Fits standard single gang box. Ideal for multiple switching locations. Three panel colors. Switch plate not included.



Specification Data

Model	Voltage, V	Current, A	Shipping weight, lbs	Shipping class	Item #	MSRP, USD
FD 60EM	120	20	1	1	411386	66

FLD 60

Bathroom Light/Fan Switch

Designed as a replacement for the bathroom fan and light switch. By using a microprocessor to monitor and control fan operation, a precise amount of ventilation can be provided. Allows continuous operation of the fan for up to 1 hour after light switch is turned off.



Specification Data

Model	Voltage, V	Current, A	Shipping weight, lbs	Shipping class	Item #	MSRP, USD
FLD 60	120	20	1	1	411388	110

FTD 7

7 Day Digital Timer

An electronic 7 day timer with an automatic summer/winter time settings. Two outlets, 8 on/ off programs.



Specification Data

Model	Voltage, V	Current, A		Shipping class	Item #	MSRP, USD
FTD 7	120	15	1	1	49792	45

VT 20

Programmable Bath/Ventilation Fan Control

The ultimate programmable 20 minute boost timer. Can be used to satisfy ASHRAE 62.2 Whole Building Ventilation requirements. Features easy-set slide adjustment for fan speed and run-time per hour. Controls are hidden under cover plate. Use with up to three VT20A (Auxiliary Controls) to allow 20 minute high speed boost in up to four locations.



Specification Data

Model	Voltage, V	Current, A	Shipping weight, lbs	Shipping class	Item #	MSRP, USD
VT 20M	120	2.5	1	1	45386	63
VT 20A	120	2.5	1	1	45385	20

5ACC..MS

Specification Data

Motor Disconnect Switch (NEMA)

Provides manual "On-Off" control of single or three phase AC motors where overload protection is not required or is provided separately.

5ACC 01MS: 120/230/460V, 30A 5ACC 02MS: 208/230/460V, 30A



Model	Poles	Max HP	Shipping weight, lbs	Shipping class	Item #	MSRP, USD
ACC01MS	2	3	1	1	47182	136
ACC02MS	3	10	1	1	47183	286

EC EMT

Exterior Mount Control Enclosure

Accessory kit for locating the fan control of a 5DDU EC fan onto the fan shell's exterior or other outdoor location.

Kit includes a NEMA 3R enclosure and a mounting bracket.



Specification Data

Model	Shipping weight, lbs	Shipping class	Item #	MSRP, USD
EC EMT	1	1	483340	124

Sensing Switches and Condition Control

ACCS

AC Current Sensing Switch

Current sensing switch relay. 120V, 2.5 A.



Specification Data

Model	Max Current, A		Shipping class	Item #	MSRP, USD
ACCS 40	2.5	1	1	40361	70

FAT 10

Attic Thermostat

Thermostat for use with attic ventilation systems. Adjustable between 80° and 130° F.

Wall mounted dehumidistat. Adjustable between 20%

and 80% relative humidity. A white powder-coated



Specification Data

FH 20

Dehumidistat

M odel	Voltage, V	Current, A	Weight, Ibs	Item #	MSRP, USD
AT 10	120	22	1	411233	62

FPS

Pos/Neg Pressure Switch

Universal pressure switch (120V). Adjustable between .05" to 1.0" water differential pressure Using either positive or negative pressure sensing for duct line.



Specification Data

Model	Max Current, A		Shipping class	Item #	MSRP, USD
FPS 10	10	2	1	411390	62 -



Specification Data

finish. Voltage 120V.

Model	Current, A	Shipping weight, lbs	Shipping class	Item #	MSRP, USD
FH 20	7.5	1	1	410727	38

AS DS

Door Switch

Electronic detection mechanical switch. It also has two contacts to separately monitor the open/closed status of the door and the status of the lock.

Model	Contact	Weight, lbs	Item #	MSRP, USD
AS DS	Closed / Open	2	411392	110





262 Accessories

Accessories | 263

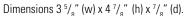
Switches and Controls for Ventilation

Controls for Heat and Energy Recovery Ventilators

EDF 7

Electronic Multifunction Dehumidistat

An electronic multifunction dehumidistat that is compatible with all Fantech's HRV/ERV (except SH/VH 704). This control has 3 possible modes of operations: Ventilation mode, Recirculation mode and Standby.



In AUTO Mode, the EDF7 will activate normal speed ventilation when the indoor relative humidity is above the desired set point. During summer, the AUTO Mode can be deactivated to lower energy consumption. Shipping Class 1.

- Desired relative humidity set point
- User selected speed: Low, Medium, Normal and 20 min/hr
- LCD Backlit screen
- Summer mode allows user to deactivate dehumidistat

MODE .

@ fantech

- Indoor relative humidity is displayed
- No battery to replace

Specification Data

Model	Voltage, V	Recirculation Cycle	Weight, lbs	Item #	MSRP, USD
EDF 7	12	Yes	1	44883	83

EDF

Triple Function Wall Control Timer

An electronic wall control timer is compatible with all Fantech HRV/ERV models (except SH/VH 704). This control activates the system on 3 possible modes of operation: continuous low speed operation (Green), Intermittent 20 minutes on, 40 minutes off (Yellow) and continuous high speed or boost (Red).



Specification Data

Model	Recirculation Cycle	Shipping weight, lbs	Shipping class	Item #	MSRP, USD
EDF 1R	Yes	1	1	40393	50
EDF 1	No	1	1	40375	50

ECO-Touch[™]

Programmable Wall Control

Technologically advanced and feature-rich; the ECO-touch provides contractors and homeowners with a higher level of control over indoor air quality. The MAX mode gives you the extra ventilating power you need to quickly clear the air by taking advantage of the system's powerful fans.



- Preferences for desired indoor relative humidity
- Ventilation movement is displayed on LCD backlit touch screen
- 20 minute ventilation / 40 minute recirculation mode

Specification Data

Model	Shipping weight, lbs	Shipping class	Item #	MSRP, USD
ECO-Touch	1	1	44929	140

RTS

Pushbutton Timer

The pushbutton timer is compatible with Fantech SHR, VHR and SER series models. The button activates the system to run in continuous mode for a period of time, it then returns to the predetermined setting. To cancel this operation, simply press the button a second time.



Specification Data

Model	Boost Time, min	Shipping weight, lbs	Shipping class	Item #	MSRP, USD
RTS 2	20	1	1	40164	22
RTS 3*	20-40-60	1	1	40376	43
RTS 5 *	20-40-60	1	1	44794	43

^{*} Look at the available accessories for the HRV or ERV you've selected to determine if the RTS3 or RTS5 should be used

MDEH

Low Voltage Dehumidistat

2-wire low voltage dehumidistat control with rotary dial. Just turn the dial to set the humidity level. Multiple units can be used with Fantech HRV's. Install in bathrooms, kitchen or laundry for easy access.



Model	Switch ON-OFF	Shipping weight, lbs	Shipping class	Item #	MSRP, USD
MDFH 1	_	1	1	<i>4</i> ∩172	26 -

Appurtenances for Ducted Air Systems

Indoor Grilles

MGS

Metal Supply Grille

This grille has a shielding device for producing a directional distribution pattern and has an adjustable gap grilles. The grille is manufactured from sheet metal with a white powder-coated finish



- Easy installation either into the mounting frame or directly onto the duct
- For supply and exhaust air
- The airflow is adjusted by rotating the plate

Specification Data

Model	Duct Size, inch	Shipping weight, lbs	Shipping class	Item #	MSRP, USD
MGS 4	4	1	1	411368	28
MGS 5	5	2	1	411369	29
MGS 6	6	2	1	411242	36
MGS 8	8	3	1	411243	45

Designer Exhaust Grille

DG

A low profile, fixed circular plastic exhaust grille. Included with the grille is a matching diameter galvanized mounting collar with nailing strip.

DG models with collar for easy installation.

Specification Data

Model	Duct Size, inch	Shipping weight, Ibs	Shipping class	Item #	MSRP, USD
DG 4	4	1	1	411363	13
DG 6	6	2	1	411364	15

CG

Contour Grille

Grilles are manufactured of flame retardant, polypropylene that resist yellowing. White matte finish can be painted to match walls or ceiling.

- Easy installation either into the mounting frame or directly onto the duct
- For supply and exhaust air
- The airflow is adjusted by rotating the valve cone

MGE

Metal Exhaust Grille

An exhaust diffuser for installation on ceiling or wall. It can also be used for supply air. The diffuser has a lockable central cone, which is rotated to adjust the pressure and consequently the air volume. Can be used for supply air.



- · Easy installation either into the mounting frame or directly onto the duct
- For supply and exhaust air
- The airflow is adjusted by rotating the valve cone

Specification Data

Model	Duct Size, inch	Shipping weight, Ibs	Shipping class	Item #	MSRP, USD
MGE 4	4	1	1	411106	19
MGE 5	5	2	1	411370	22
MGE 6	6	2	1	411371	27
MGE 8	8	3	1	411244	41

DGD

Designer Exhaust Grille

A low profile, fixed circular plastic exhaust grille. Included with the grille is a matching diameter galvanized mounting collar with nailing strip. For vertical installation only.

DGD models come with collar and back draft damper.

Specification Data

Model	Duct Size, inch	Shipping weight, Ibs	Shipping class	Item #	MSRP, USD
DGD 4	4	2	1	411365	33
DGD 6	6	3	1	411118	41

Model	Duct Size, inch	Shipping weight, lbs	Shipping class	Item #	MSRP, USD
CG 4	4	1	1	40306	19
CG 5	5	1	1	40308	21
CG 6	6	2	1	40309	23





Appurtenances for Ducted Air Systems

Inlets and Outlets

Louvered Shutter for Exhaust

Plastic louvered shutter with duct connection. For exhaust air only. Used with premium bathroom fans or dryer exhaust.



Specification Data

Model	Duct Size, inch	Shipping weight, lbs	Shipping class	Item #	MSRP, USD
HS 4W	4	1	1	45151	13
HS 6W	6	1	1	45153	18

FML

Metal Hoods for Supply

A single prepainted aluminum hood with a white powder-coated finish for supply and exhaust applications. Equipped with a bug screen.



Specification Data

Model	Duct Size, inch	Shipping weight, Ibs	Shipping class	Item#	MSRP, USD
FML 8	8	2	1	45148	48
FML 10	10	3	1	45149	64
FML 12	12	3	1	45150	97
FML 14	14	4	1	492576	112

COM

Supply and Exhaust Hoods

Pair of Supply and Exhaust hoods with metal collars. COM 4P thru 6P are manufactured from white plastic. COM6M is manufactured from metal. White painted housing.



Specification Data

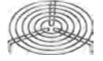
Model	Duct, inch	Duct Length* inch	Shippin weight, Ibs	Shipping class	Item #	MSRP, USD
COM 4P	4	12 1/4 (11 1/8)	5	1	40369	31
COM 5P	5	13 1/2 (12 1/2)	5	1	40223	43
COM 6P	6	13 1/2 (12 1/2)	5	1	40222	48
COM 6M	6	3 1/4 (3 1/4)	4	1	40221	84

^{*} Supply (Exhaust) duct

IG

Inlet Guard

Wire ring inlet guard used to prevent foreign objects from entering duct line. Zinc chromate plated steel



Specification Data

Model	Duct size, inch	Shipping weight, lbs	Shipping class	Item #	MSRP, USD
IG 4	4	1	1	411301	8
IG 5	5	1	1	411126	8
IG 6	6	1	1	411109	8
IG 8	8	2	1	411127	11
IG 10	10	2	1	411124	15
IG 12	12	2	1	411128	19

RC

Roof Cap

Roof Cap with damper flap closure, duct connection and screened exhaust opening.



Specification Data

Model	Duct size, inch	Shipping weight, lbs	Shipping class	Item #	MSRP, USD
RC 4	4	2	1	411310	23
RC 5	4	3	1	411311	93
RC 6	6	3	1	411312	102
RC 8	8	5	1	411313	118
RC 10	10	7	1	411314	145
RC 12	12	9	1	411315	165

Appurtenances for Ducted Air Systems

Duct and Duct-mounted Components

FIDT

Insulated Flex Duct

Flexible round insulated duct. The insulation provides greater thermal efficiency to save energy. The product is also covered in a heavy duty, silver jacket for durability. The duct is UI listed. Available in 25-foot lengths.



Model	Duct size, inch	Shipping weight, lbs	Shipping class	Item #	MSRP, USD
FIDT 4	4	7	1	411061	36
FIDT 5	5	8	1	411062	41
FIDT 6	6	9	1	411064	47
FIDT 8	8	11	1	411065	57
FIDT 10	10	13	1	411322	69

FC

Mounting Clamps

Mounting clips which facilitate the installation and removal of fans for service and cleaning. Made from galvanized sheet metal and fitted with an 1/2" neoprene lining which suppresses vibration and ensures a



tight fit. The mounting clips are clamped together by two screws, which allow for connecting ducts with a marginal difference in diameter. Sold in pairs.

Specification Data

Model	Diameter, inch	Shipping weight, lbs	Shipping class	Item #	MSRP, USD
FC 4	4	1	1	411295	20
FC 5	5	1	1	411108	26
FC 6	6	2	1	411120	28
FC 8	8	3	1	411121	30
FC 10	10	3	1	411122	33
FC 12	12	4	1	411123	36
FC 12-315	315 mm	4	1	45157	39
FC 14	14	4	1	45233	48

FEL 4 4" Elbow



Heavy-duty plastic 90° mounting collar/elbow for use in 2×4 stud walls. With half-inch drywall lip already set, just nail in place and connect duct. Low depth profile makes this elbow the perfect solution for sidewall ventilation within a wall partition. Suitable for 4-inch ducts.

Specification Data

Model	Duct Size, inch	Shipping weight, Ibs	Shipping class	Item #	MSRP, USD
FEL 4	4	2	1	45154	11

Y-Connector for circular ducts

Made of galvanized sheet metal

Specification Data



411253

411254

CKR

FY 8

FY 810



Round, concentric, galvanized metal duct size transition fitting.

10 x 8 x 8

Model	Diameter, inch		Shipping class	Item #	MSRP, USD
CKR 10-12	10 to 12	1	1	411970	19





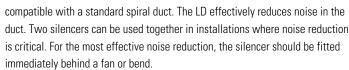
Appurtenances for Ducted Air Systems

Duct and Duct-mounted Components

LD

Silencer for circular ducts

Easily-fitted silencer for circular ducts, fitted with a connection, which is



• Insulation thickness 2 inches

Model	Duct, inch (mm)	Length, inch	Shipping weight, lbs	Shipping class	Item #	MSRP, USD
LD 4	4	235/8	13	1	411282	102
LD 5	5	235/8	16	1	411283	115
LD 6	6	235/8	17	1	411284	133
LD 8	8	23 ⁵ / ₈	20	1	411125	150
LD 10	10	351/2	26	1	411286	232
LD 12	12 (315)	351/2	35	1	411287	300
LD 14	14	351/2	44	1	483558	351
LD 16	16	351/2	56	1	411288	359

RSK

Backdraft Damper

Backdraft damper for circular ducts, manufactured from galvanized sheet metal. The two blades are spring-loaded. Every damper is built with performance in mind. The damper can be mounted vertically.



Model	Duct, inch	Lendth, inch	Shipping weight, lbs	Shipping class	Item #	MSRP, USD
RSK 4	4	3 1/4	1	1	411112	16
RSK 5	5	3 1/8	1	1	411113	19
RSK 6	6	3 1/8	1	1	411114	20
RSK 8	8	3 1/8	1	1	411115	29
RSK 10	10	3	2	1	411116	35
RSK 12	12	3	2	1	411117	47
RSK 14	14	6 3/8	4	1	411198	147
RSK 16	16	6 ³ / ₈	5	1	45125	183

FGR

Filter Cassette

Cabinet is manufactured from galvanized sheet steel. Shipping class 1.



FGR 8 is shown.

Specification Data for Filter Cassettes

Model	Filter Type	Shipping weight	Max airflow	Item#	MSRP
		lbs	cfm		USD
FGR 8	MERV 6	7	480	44684	128
FGR 10	MERV 6	7	480	44685	153
FGR 12	MERV 6	9	645	44686	177
FGR 12HV	MERV 8	35	2,075	49896	292
FGR 14HV	MERV 8	34	2,075	49895	294

FGR RFP

Replacement Filter Packs

A pack of supply air filters for filter cassettes FGR. Filter class MERV6 (MERV8 for FGR 12/14HV). Shipping class 1



Specification Data for Replacement Filters

Model	Quantity per pack	Shipping weight, lbs	Item #	MSRP, USD
FGR 8/10 Replacement Filter Pack	6	2	56060	47
FGR 12 Replacement Filter Pack	6	3	56061	61
FGR 12/14HV Replacement Filter Pack	12	15	56062	311

Appurtenances for Ducted Air Systems

Duct and Duct-mounted Components

ADC



Shut-off Damper w/motor

Shut-off damper ADC is a turn off damper. The damper is provided with 24V AC motor with spring return actuator. Power connects to a connection block inside the electrical box. Positive closure is provided by a tight seal.

Power Open Spring Closed (POSC)

Specification Data

Model	Duct size	Voltage	NC/NO	Shipping weight	Shipping class	Item #	MSRP
	inch	٧		lbs			USD
ADC 4	4	24	NC	4	1	44966	107
ADC 6	6	24	NC	5	1	44967	107
ADC 8	8	24	NC	5	1	44690	115
ADC 10	10	24	NC	6	1	44691	121
ADC 12	12	24	NC	7	1	44692	131
ADC 14	14	24	NC	7	1	46245	149



Duct heater with spigot connection for standard spiral circular ducts. Manufactured from Aluzinc-coated sheet metal. The heater maintains discharge air temperature set point. The unit is controlled by an integral electronic temperature regulator. Automatic reset at 135°F / 150°F / 180°F.

Model	Duct size	Rated power	Voltage	Max amps	Shipping weight	Shipping class	Item #	MSRP
	inch	kW / BTUh	V	А	lbs			USD
EM-WX 10	10	10 / 34,140	240 / 1	42	36	1	44688	995
EM-WX 12	12	20 / 68,280	240 / 1	80	50	1	497836	1,686
EM-WX 14	14	20 / 68,280	240 / 1	80	49	1	497860	1,703





Appurtenances for Ducted Air Systems

Duct and Duct-mounted Components

Iris Damper

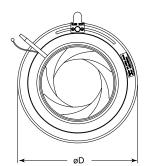
The Iris Damper is the ideal device for measuring and adjusting airflow through a duct. The design of the adjustable aperture ensures low turbulence resulting in minimal self-generated noise. The damper is manufactured from galvanized sheet metal and is fitted with a rubber seal tested for air-tightness. The IR enables the taking of precise air flow measurements at all points including points close to duct deviations such as T junctions and bends, and points in front of other supply-air devices.

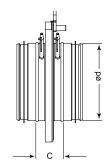


Specification Data

Model	ød	øD	С	Shipping weight, lbs	Shipping class	Item #	MSRP, USD
IR 4	4	61/2	21/4	2	1	411234	65
IR 5	5	81/4	21/2	3	1	411235	67
IR 6	6	9	2	4	1	411236	71
IR 8	8	111/4	21/4	5	1	411237	83
IR 10	10	13	21/4	7	1	411238	141
IR 12	12	16	23/8	8	1	411239	165
IR 16	16	22	31/4	12	1	411240	376

Dimensions





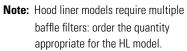
Application-specific Ventilation Accessories

Residential Kitchen Exhaust



Baffle, Replacement 14"x12"

Stainless steel baffle filter replacement for HL series kitchen hood liners. Quantity of one baffle filter included.





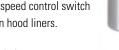
Specification Data

Model	Shipping weight, lbs	Shipping class	Item #	MSRP, USD
HL Baffle	3	1	484139	140

HL Knob

Knob, Metal Replacement

Metal control knob replaces the light dimmer switch knob and the fan speed control switch knob on HL series kitchen hood liners.



Quantity two knobs included.

Specification Data

Model	Shipping weight, lbs	Shipping class	Item #	MSRP, USD
HL Knob	1	1	484136	15

Application-specific Ventilation Accessories

Residential-capacity Dryer Exhaust

DBLT 4W

Lint Trap for Dryer Exhaust Fans

Galvanized metal lint trap for dryer exhausting applications. Use when duct length between dryer and fan is less than 15 feet. Fits 4-inch duct.

Features pull out white door with a view window with attached removable lint filter for easy cleaning and 1/2" flange for flush mount installation. The lint trap complements all Fantech dryer exhaust fans.

Specification Data

Model	Duct Size, inch		Shipping class	Item #	MSRP, USD
DBLT 4W	4	4	1	46000	52

Radon Mitigation Systems

FRIK

Radon Installation Kit

Kits include a pair of flexible white couplings with stainless steel hose clamps, a U-tube manometer and radon system labels. FRIK SLQ includes the U-tube manometer and radon system labels only.



DB 10

Pressure Switch

Automatic pressure switch (120V) allows for fully automatic operation of dryer exhaust fan. Fan runs for 10 minutes when positive pressure is sensed in the duct line then shuts off and turns on again as needed.



Specification Data

Model	Max Current, A	Shipping weight, Ibs	Shipping class	Item #	MSRP, USD
DB 10	3.8	1	1	411110	93

Hi Alt Retrofit Switch for DBF 4XLT

Field-installed retrofit switch for a dryer exhaust fan installed in a high altitude location. Use only with fan model DBF 4XLT (not compatible with other DBF/DEDPV units). Recommended for installations above 7,000 ft elevation.



Specification Data

Model	Shipping weight, lbs	Shipping class	Item #	MSRP, USD
Hi-Alt RS	1	1	413568	132

Model	Used with (fan models)	PVC pipe size, inch	Shipping weight, lbs	Shipping class	Item #	MSRP, USD
FRIK 190-3	HP 190	3	3	1	44960	60
FRIK 190-4	HP 190	4	3	1	44961	60
FRIK 2190-3	HP 2133 & 2190	3	3	1	44962	60
FRIK 2190-4	HP 2133 & 2190	4	3	1	44963	60
FRIK 220	HP 220	4	4	1	44964	60
FRIK SLQ	comes with manon	neter only	1	1	44965	20

HEPA Filtration

RHF/RPFH

Replacement Filter

Replacement filter includes 1 HEPA filter. Filter also available in bulk of 12 pack RHF 1315B or RHF 16B. Shipping Class 1



Jedilication data								
/lodel	Filter type	Oty per package	Shipping weight, lbs	Item #	MSRP, USD			
IPFH 1315	Pre-filter/Carbon	1	3	40195	38			
PFH 1315B	Pre-filter/Carbon	24	19	40196	681			
HF 16	HEPA	1	3	40193	121			
HF 16B	HEPA	12	22	40194	1,029			

