# BREAN



Introducing the industry's most advanced residential fresh air system, created to offer a universal platform specifically designed and improved to make contractors life easier and more profitable while delivering constant superior air quality.

- Thanks to the Virtuo Air Technology<sup>™</sup>, the airflow calibration and auto-balancing are achieved quickly and maintained throughout the life of the product
- Select the desired CFM (from 35 to 140 CFM) using the very first integrated LCD screen. The airflow is then set up automatically
- Integrated electronic airflow measurement device with real time LCD
- Integrated diagnostic tool
- Equipped with PMSM ECM motors for a very low power consumption
- Suspended installation (chains included) OR
- Wall-mount installation (universal brackets included)
  - installation with 2 brackets
  - installation with 4 brackets

### Fresh Air Systems - 140 CFM



Top ports: B160E75RT Side ports: B160E75RS

35 to 140 CFM @ 0.2 in. w.g. 35 to 133 CFM @ 0.4 in. w.g.

**ERV** 











Visit www.broan-nutone.com for complete warranty text.

## **Unit Description**

- SRE of 75% at 32°F (65 CFM) and 63% at -13°F (66 CFM)
- Ports size: 6"
- Recirculation mode
- Recirculation defrost
- Corrosion resistant galvanized steel door and body
- One-piece molded insulation shell, no air leakage (expanded polystyrene; UL 94 HF-1 certified)
- Virtuo constant airflow and auto-balancing device (patent pending)
- Motorized dampers (no additional backdraft dampers required)
- No drain required
- 6' power cord
- Unit electrical characteristics: 120 volts, 60 Hz, 2.5 A, 163 W
- Sound: 73.2 dBA at 130 CFM @ 0.4 in. w.g.

60.1 dBA at 64 CFM @ 0.2 in. w.g.

#### **Controls**

#### AUTOMATIC

SPEED SELECTOR



A D V A N C E D TOUCHSCREEN



20-40-60 DELUXE



VC0189

There are 4 optional main controls and 2 optional auxiliary controls available. Refer to Wall Control specification sheet for more information.

#### Core

- Polypropylene crossflow core with polymeric membrane and aluminum covers, impact resistant, non washable
- Dimensions: 12" x 12" x 9" (30.5 cm x 30.5 cm x 23 cm)

#### **Filters**

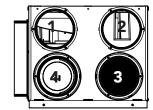
- MERV 8 grade washable standard filter (included)
- Optional MERV13 grade filter part no. V24285

# **Options**

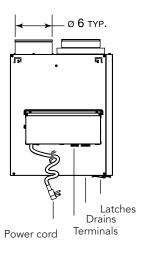
- Complete line of registers and diffusers
- Compatible with the Tandem transition (part no. VTYIK1) (for units producing up to 110 CFM only)

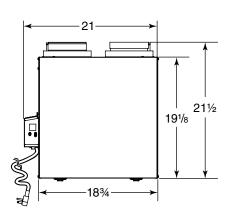
# **6" Ports Dimensions (Top Ports)**

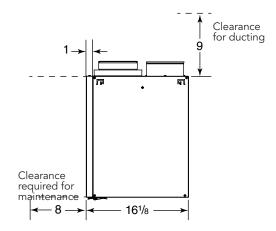
- 1 Exhaust air from building
- 2 Fresh air to building
- 3 Exhaust air to outside
- 4 Fresh air from outside



Total assembled weight: approx 37 lbs (16.8 kg) (core included) Shipping weight: approx 44 lbs (20 kg)







# **6" Ports Dimensions (Side Ports)**

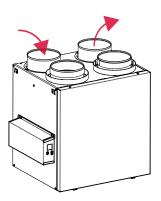
- 1 Exhaust air from building
- 2 Fresh air to building
- 3 Exhaust air to outside
- 4 Fresh air from outside

Total assembled weight: approx 37 lbs (16.8 kg) (core included) 231/2 Shipping weight: approx 44 lbs (20 kg) 2 -Ø **6** TYP. 3 Clearance for ducting 21 191/8 18¾

Clearance required for maintenance 16<sup>1</sup>/<sub>8</sub>

### **Defrost System**

Homeshield™ Defrosting System No negative pressure is created by air exhausted to the outdoors since the air is recirculated into the house, helping to prevent any backdraft.



DISCRETION (Factory setting)	Outdoor Temperature*						
	-5°С то -15° 23°F то 5°F	С	-15°С то -27 5°F то -17°F		-27°C AND LESS -17°F AND LESS		
CFM	AIR EXCHANGE IN MINUTES			DEFROST IN MINUTES	AIR EXCHANGE IN MINUTES	DEFROST IN MINUTES	
0 to 59	25	6	14	5	13	7	
60 to 104	25	6	15	5	14	7	
105 and more 15 6 10 5 9 7							
*Outdoor temperature is read by a thermistor located inside the unit, next to fresh air from outdoor port.							

NOTE: There is a 10-minute additional defrost every 5 defrost cycles.

-5°C to -15°C   -15°C to -27°C   -27°C AND LESS				
CFM IN MINUTES IN MINUTES IN MINUTES IN MINUTES IN MINUTES IN IN				
0 to 59 25 7 14 7 12	М			
0 10 10 17   12	59			
60 to 104 25 7 15 7 13	to 104			
105 and more 15 7 10 7 9	and more			

 $\mbox{^+}\mbox{Outdoor temperature}$  is read by a thermistor located inside the unit, next to fresh air from outdoor port.

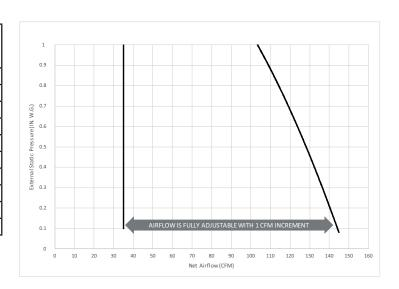
NOTE: There is a 10-minute additional defrost every 5 defrost cycles.

#### **Fan Curves with Virtuo**

Thanks to Virtuo Air Technology<sup>TM</sup>, no need to balance the unit manually. Both PMSM motors are controlled by an artificial intelligence performing 120 readings per minute then processing this information to maintain the requested airflow.

For typical installation, Virtuo will ensure a balanced ventilation at every selected speed regardless of the weather conditions, the type of connection, the variable speed furnace/AHU, the stack effect, the filter clogging and so on. This results in peace of mind for installers and users knowing that the unit will always remain balanced and that it will maintain its maximum heat/energy recovery efficiency.

STATIC PRESSURE (PA)	STATIC PRESSURE (IN. W.G.)	NET SUPPLY AIRFLOW (L/s)	NET SUPPLY AIRFLOW (CFM)	Gross Airflow Supply (L/s)	Gross Airflow Supply (cfm)	Gross Airflow Exhaust (L/s)	GROSS AIRFLOW EXHAUST (CFM)
25	0.1	68	144	70	148	70	148
50	0.2	66	140	68	144	68	144
75	0.3	64	136	66	140	66	140
100	0.4	63	133	65	138	65	138
125	0.5	60	127	62	131	62	131
150	0.6	58	123	60	127	60	127
175	0.7	56	119	57	121	57	121
200	0.8	54	114	55	117	55	117
225	0.9	51	108	52	110	52	110
250	1.0	49	104	50	106	50	106



# **Energy Performance**

SUPPLY	rature	Net A	IRFLOW	Power Consumed	Sensible Recovery	Adjusted Sensible	Apparent Sensible	Total Recovery	Adjusted Total	LATENT PERFORMANCE
°C	°F	L/s	CFM	WATTS	EFFICIENCY	RECOVERY EFFICIENCY	EFFECTIVENESS*		RECOVERY EFFICIENCY	COEFFICIENT
HEATI	NG									
0	32	31	65	35	75	79	80	-	-	67
0	32	59	125	110	69	75	76	-	-	59
-25	-13	31	66	68	63	66	80	-	-	62
35	95	31	65	41	-	-	73	67	69	69
35	95	59	125	120	-	-	63	56	60	60

<sup>\*</sup> Data not certified by HVI.

# **Requirements and Standards**

- UL 1812 compliant (safety)
- Could be installed in compliance with CSA F326
- Performance tested as per CSA C439 Standard
- Complies with ROHS 2015/863 directive
- Compliant with Prop 65
- Can be used to comply with California Title 24 2019 Part 6 Fault Indicator Display Requirements

Project:		Remarks
Location:		
Part no.:		
Oty.:		
Submitted by:	Date:	

