

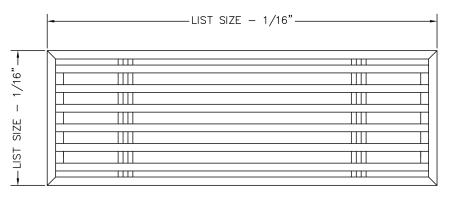
## DABLN

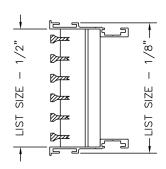


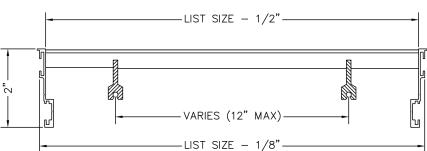




- Fully extruded, high quality aluminum construction for a stylish appearance.
- No flange frame designed for a clean, built-in appearance.
- Fixed blades parallel to the long dimension.
- Sections over 84" are joined for continuous lengths with aligning pins provided.
- Available on 1/2" increments as standard. Custom sizes available down to 1/16" increments.
- Available with durable powder coat finish.







1. Select a Blade Option  00 - 0° Deflection 01 - 0° Pencil Proof 15 - 15° Deflection	<u>82</u> - 0° A	Deflection		Mounting Option Concealed Brackets Sidewall Screw Holes No Mounting  ANY SIZE. ANY MODEL. GUARANTEED
<ul><li>3. Specify the Length x Height Inches</li><li>4. Select a Finish</li></ul>	ght Dimensions	. ×		Additional Options See specific submittal pages for options listed below.  D - Opposed Blade Damper R - Removable Core E - Reinforced Floor
<del></del> -	<u>FB</u> - Flat Black Special:	3 Day Ship Next Friday Standard Del	ivery	Project / Location: Architect: Engineer:

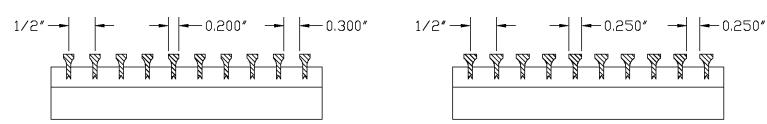


Contractor: \_\_\_

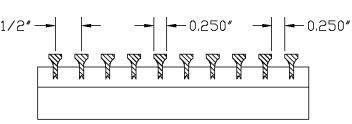


## **BLADE OPTIONS**

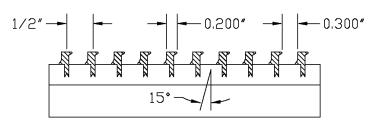
-00 0° 13/64" blades on 1/2" centers



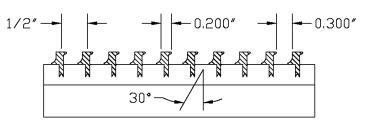
-01 0° 1/4" blades on 1/2" centers




-15 15° 13/64" blades on 1/2" centers



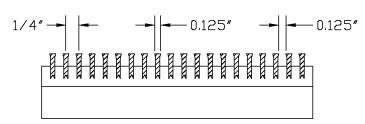
-30 30° 13/64" blades on 1/2" centers



-82 0° 1/8" blades on 1/2" centers



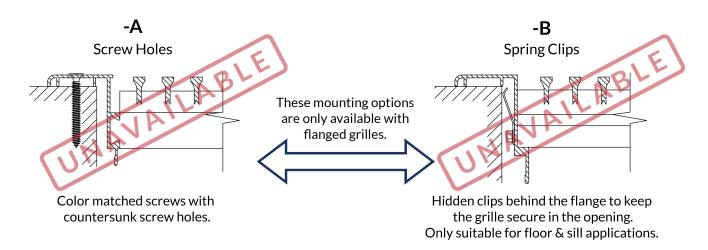
-84 0° 1/8" blades on 1/4" centers

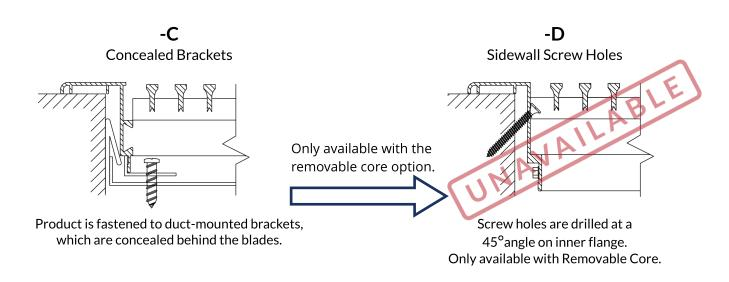




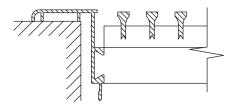


## **MOUNTING**





**-TB**No Mounting



Designed for lay-in ceiling and custom applications. For lay-in, order 2" under to account for flange.

e.g.  $22" \times 10"$  will have O.D.  $23-11/16" \times 11-11/16"$  and fit a standard  $24" \times 12"$  T-bar opening.

Phone: (519) 737-1199 Fax: (519) 737-1831 Email: <a href="mail@dayus.com">mail@dayus.com</a> Web: <a href="www.dayus.com">www.dayus.com</a> S290 Pulleyblank St., RR#1 Windsor, Ontario N9G 0B8

