

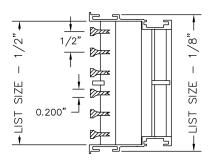


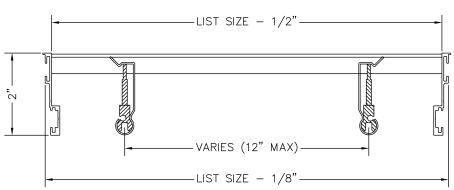
DABLRN | Bar Linear Grine w/ No Flange & Removable Core



- Fully extruded, high quality aluminum construction for a stylish appearance.
- No flange frame designed for a clean, built-in appearance.
- Core is fully removable, and held in place with pressure clips.
- Fixed blades parallel to the long dimension.
- Sections over 84" are joined for continuous lengths with aligning pins provided.
- Available on 1/2" increments as standard. Custom sizes available down to 1/16" increments.
- Available with durable powder coat finish.







1. Select a Blade Option	2. Select a Mounting Option		3 DAY
	O° Deflection \square <u>C</u> - Co	ncealed Brackets	SHIP
		lewall Screw Holes o Mounting	ANY SIZE. ANY MODEL. GUARANTEED
3. Specify the Length x Height Dimensions		Additional Options See specific submittal pages for options I	
☐ Inches ☐ MM	_ x	\square - Opposed Blade Damp \square E - Reinforced Floor	per
4. Select a Finish	5. Select a Lead Time		
\square <u>W</u> - White \square <u>FB</u> - Flat Black		Project / Location:	
☐ <u>S</u> - Silver ☐ Special: ☐ B - Brown	✓ Next Friday✓ Standard Delivery	Architect:	
		Engineer:	
		Contractor:	





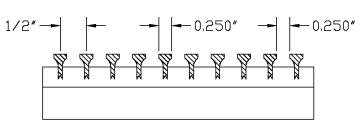
DABLRN | Bar Linear Grille w/ No Flange & Removable Core

BLADE OPTIONS

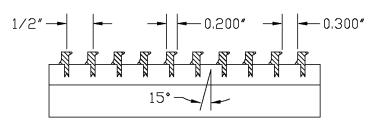
-00 0° 13/64" blades on 1/2" centers

1/2" - | - 0.200" - | - 0.300" 1/2" - | - 0.250" - | - 0.250"

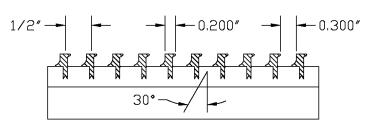
0° 1/4" blades on 1/2" centers



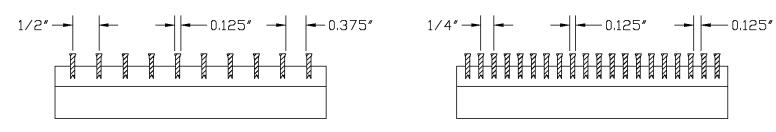
-15 15° 13/64" blades on 1/2" centers



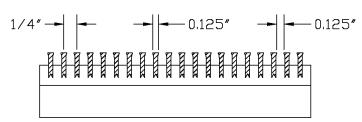
-30 30° 13/64" blades on 1/2" centers



-82 0° 1/8" blades on 1/2" centers



0° 1/8" blades on 1/4" centers



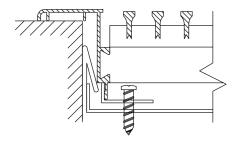




MOUNTING

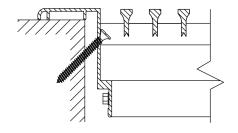






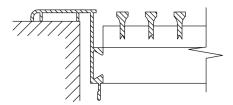
Product is fastened to duct-mounted brackets, which are concealed behind the blades.

-D Sidewall Screw Holes



Screw holes are drilled at a 45° angle on inner flange. Only available with Removable Core.

-TB No Mounting



Designed for lay-in ceiling and custom applications. For lay-in, order 2" under to account for flange.

> e.g. 22" x 10" will have O.D. 23-11/16" x 11-11/16" and fit a standard 24" x 12" T-bar opening.

Phone: (519) 737-1199 Fax: (519) 737-1831 Email: mail@dayus.com Web: www.dayus.com 5290 Pulleyblank St., RR#1 Windsor, Ontario N9G 0B8

