# **Specification Sheet**

# HERO 120H

Fresh Air Appliance - HRV

Product #: 99400



Fantech's most efficient series yet! The HERO 120H is ideal for high-rise apartment applications, condominiums, single and multi family homes. With a completely new design the HERO 120H features a Counterflow core, round metal collars and a high efficiency rating!

## Features

- 5" (125mm) round metal duct connections with rubberized duct seals
- Removable screw terminal for easy connection with external access

- Programmable Touch Screen Wall Control

- Electronic multi-function dehumidistat

- Top port design fits in tight spaces
- Includes wall mounting *speed* bracket
- Counterflow heat recovery core
- Multiple speed operation
- Internal recirculation defrost
- 41 lbs (18.75 kg) including core

## **Optional Controls:**

- ECO-TOUCH<sup>IAG</sup>
- ECO-Feel
- EDF7
- EDF1R
- RTS-W
- RTS2
- RTS5MDEH1
- Specifications
  - Duct size
  - Voltage/PhasePower rated
  - PowerAmp
  - Amp
    Avei
  - Average airflow @ 0.3" P<sub>s</sub> (75 Pa)
- 5" (125mm) round

- Automatic IAQ Control

Multi-function dehumidistat

- 20 minute timer over-ride

- 20/40/60 minute timer

- Wireless 20/40/60 minute timer

- 120/1

Dehumidistat

- 165 W
- 1.2 A
- 119 cfm (56 L/s)

# Fans

Two (2) factory-balanced fans with backward curved blades. Motors come with permanently lubricated, sealed ball-bearings to guarantee long life and maintenance-free operation.

## **Heat Recovery Core**

Counterflow heat recovery exchanger built from thermoformed polymer plates covered by a limited lifetime warranty. Core dimensions are 14.4" x 14.4" (366 x 366 mm) with a 10" (255 mm) depth. Our heat exchangers are designed and manufactured to withstand extreme temperature variations.

# Winterguard™ Defrost

The unit incorporates a unique and quiet internal recirculation defrost that does not depressurize the home during the defrost cycle. A preset defrost sequence is activated when the outdoor temperature falls below 23° F (-5° C) and automatically adjusts itself based on operating conditions. The fan speed is also adjusted automatically to provide a smooth and quiet transition between Ventilation & Defrost mode.

# Serviceability

Core, filters, fans and electronic panel can be accesses easily from the access panel. Core conveniently slides out with only 12" (305 mm) clearance.

# **Duct Connections**

5" (125mm) round metal duct connections with rubberrized seal.

## Case

22 gauge galvanized steel cabinet with a pre-painted steel corrosion resistant door.

# Insulation

Cabinet is fully insulated with  $3\!/\!4"$  (20 mm) high density expanded polystyrene.

# Filters

Two (2) washable electrostatic panel type air filters 7.87" (200mm) x 9.84" (250mm) x 0.125" (3mm).

# **Balancing and commissioning**

Balancing must be completed using the Fantech ECO-Touch® Programmable Touch Screen Wall Control

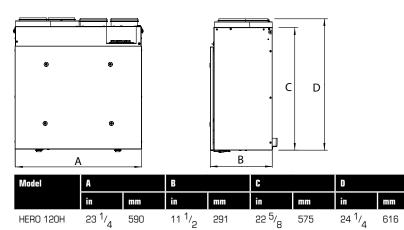
# Warranty

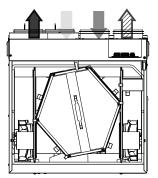
Limited lifetime on counterflow exchanger, 7 year on motors, and 5 year on parts.





#### **Dimensions & Airflow**







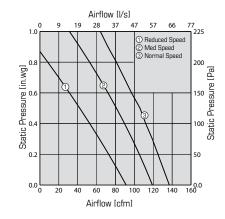
fresh air to inside fresh air from outside stale air from inside stale air to outside

Dimensional information is in inches. Clearance of 12" (305mm) in front of the unit is recommended for removal of core. All units feature three foot plug-in power cord with 3-prong plug.

#### Ventilation Performance

in. wg. (Pa)	0.1 (25)	0.2 (50)	0.3 (75)	0.4 (100)	0.5 (125)	0.6 (150)	0.7 (175)	0.8 (200)
	cfm (L/s)							
Net supply airflow	131 (62)	125 (59)	119 (56)	112 (53)	106 (50)	97 (46)	89 (42)	81 (38)
Gross supply airflow	138 (65)	131 (62)	125 (59)	117 (55)	110 (52)	102 (48)	93 (44)	85 (40)
Gross exhaust airflow	144 (68)	138 (65)	131 (62)	125 (59)	117 (55)	108 (51)	97 (46)	87 (41)

Balancing Range : 40 cfm (19 L/s) to 140 cfm (66 L/s) if a balanced flow outside the above range is required, please revisit our product offerings to ensure a properly sized unit is selected



#### **Energy performance**

Heating	Supply temperature		Net airflow		Consumed power	Sensible recovery efficiency	Ajusted Sensible recovery efficiency	Latent recovery/moisture transfer
	٩F	°C	cfm	L/s	W	%	%	-
	32	0	70	33	69	81	88	0.00
	32	0	100	47	89	78	84	0.00
	32	0	114	54	119	76	83	0.00
	-13	-25	66	31	96	65	68	0.15

#### **Requirements and standards**

- Complies with the UL 1812 requirements regulating the construction and installation of Heat Recovery Ventilators
- Complies with the CSA C22.2 no. 113 Standard applicable to ventilators
- Complies with the CSA F326 requirements regulating the installation of Heat Recovery Ventilators
- Technical data was obtained from published results of test relating to CSA C439 Standards. This data was optained without the use of the MERV8 supply filter.
- HVI certified and ENERGY STAR® qualified\*

\* This product earned the ENERGY STAR® by meeting strict efficiency guidelines set by Natural Resources Canada and the US EPA. It meets ENERGY STAR® requirements only when used in Canada.

#### Contacts

Submitted by:		Date:	_
Quantity:	Model:	Project #:	_
Comments:			_
Location:			_
Architect:			
Engineer:		Contractor:	_

United States 10048 Industrial Blvd. • Lenexa, KS 66215 • 1.800.747.1762 • www.fantech.net Canada 50 Kanalflakt Way • Bouctouche, NB E4S 3M5 • 1.800.565.3548 • www.fantech.net

Systemair reserves the right to modify, at any time and without notice, any or all of its products' features, designs, components and specifications to maintain their technological leadership position.

## **Distributed by:**

