

ANGLED BAR GRILLES PRODUCT SPECIFICATIONS



AB-20

Angled Bar Grille

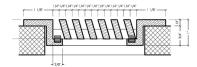


- + 15° DEFLECTION ANGLE
- + MAGNETIC REMOVABLE CORE
- + INSET OR FLUSH MOUNT FRAMES (F or I)
- + (7) WOOD SPECIES



AB-20 F Frame

(stock sizes available)



Available Options

- + CUSTOM SIZES
- + OVERSIZED SEGMENTED LENGTHS
- + CUSTOM STAIN OR PAINTED FINISHING

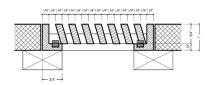
201 632 3759 www.vexell.com support@vexell.com

+ FIXED CORE



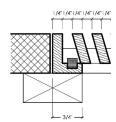
AB-20 I Frame

(stock sizes available)

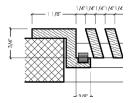


Available Frame Types

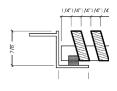
I frame



F frame



T frame



CUSTOM (MADE-TO-ORDER)

Stock Wood Species



















Measuring Guide



THIS GUIDE WILL SHOW YOU HOW TO MEASURE AND SELECT THE RIGHT GRILLE SIZE.

Measurements should match the width and length of your opening's inside dimension. It is recommended to allow for clearance tolerances.

NOTE: GRILLES ARE MANUFACTURED TO THE SIZE GIVEN AND WILL NOT BE AUTOMATICALLY UNDERSIZED




Measure the inside of your opening: (A) = width (B) = length

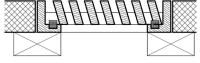


Determine clearance needed and subtract from width and length.



I FRAME - INSET APPLICATION

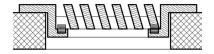




WOOD GRILLES WHICH ARE FLANGE-LESS SIT FLUSH IN THE OPENING. IT IS RECOMMENDED TO ALLOW 1/16 CLEARANCE IN YOUR FINAL MEASUREMENT TO ENSURE A PROPER FIT.

F FRAME - OVERLAY APPLICATION





WOOD GRILLES WITH A FLANGE WILL
COVER SMALL GAPS AROUND THE OPENING.
IT IS RECOMMENDED TO ALLOW 1/16
CLEARANCE IN YOUR FINAL MEASUREMENT
TO ENSURE A PROPER FIT.

CORE ONLY - CUSTOM APPLICATION





CORE ONLY GRILLES ARE WOOD GRILLES WITH NO FRAME. IT IS RECOMMENDED TO ALLOW 1/16 CLEARANCE IN YOUR FINAL MEASUREMENT TO ENSURE A PROPER FIT.